

Carbon Nano tubes & Its Application In Medical Field & Communication

Er. Shipra Srivastava¹, Mohd Maroof Siddiqui², Saifur Rahman³, Prof (Dr.) Syed Hasan Saeed⁴,

Md Belal Bin Heyat⁵

Department of Electronics and Communication, Integral University, Lucknow, India^{1,2,3,4,5}

Abstract: Carbon nanotubes (CNTs) was discovered by a Japanese researcher Sumio Iijima in 1991 by arc discharge method. CNTs derived their name from their long, tube-shaped hollow structure. They are made from graphite sheet rolled-up continuous hexagonal mesh & carbon molecules at the apexes of each hexagons. CNTs have diameter in nano meter and useful in many nanotechnology applications. These nano tubes are classified into two group: single walled and multi-walled nano tubes. Different properties of nano tubes like strength, thermal conductivity, stiffness have led into various fields. Physical and chemical properties and characteristics of CNTs are still being researched heavily. Carbon nano tubes have huge applications in miscellaneous fields. The history of nano tubes is just the beginning. Current study of CNTs has given a very promising and bright future ahead.

Keywords: CNTs, single and multi-walled nano tubes, properties of nanotubes, applications.

I. INTRODUCTION

In the mid of 1980s, solid carbon was existing only in two forms, i.e. diamond and graphite. These two have different structures as well as properties. Atoms of diamond and graphite were bonded covalently. In 1985 a group of researchers led to an unpredicted and adventitious experiment which discovered a new molecule made purely of carbon. It was expressed like a soccer ball shape hence named "bucky balls". This bucky ball was recognised as a new allotrope of carbon and called the fullerenes. Fullerenes form a spherical shape like structure made up of hexagons and pentagons. Now this unique allotrope of carbon did not end like this instead produced cylindrical tubes of carbon. This "bucky balls" were now known as carbon nano tubes. Carbon nano tubes is a hollow cylindrical tube- shaped material having diameter in nano meter. It is like a rolled-up graphite sheet with continuous uninterrupted network of hexagons with the carbon molecules at the apexes of each hexagonal. CNTs are seamless tubes which consists of a mixture of metallic and semi-conducting tubes. The properties and characteristics of carbon nanotubes are still under research in labs. Considering the geometry of nanotubes they have three geometries such as: armchair, zig-zag and chiral [example: zig-zag (n, 0), armchair (n, n), chiral (n, m)]. Chiral indices (n, m) gives the atomic structure of tube. This n and m refers normally to the x and y axis. The diameter of CNTs is ranging from < 1 nm upto 50 nm. Its thickness is as thick as a human hair.

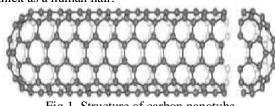


Fig.1. Structure of carbon nanotube

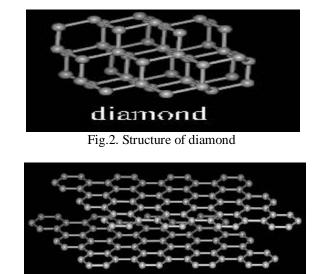


Fig.3. Graphite is composed of graphite sheets of carbon

graphite





II. HISTORY

The history of carbon nanotube started in the year 1952. In Here is the importance of CNTs: 1952 Radushkevich and Lukyanovich understandable picture of CNTs whose diameter was 50 nm in the Soviet Journal of Physical Chemistry. Further in 1976 Oberlin, Endo and Koyama published their paper which simply showed hollow fibres of carbon with diameter in nanometer. In 1979, John Abrahamson used arc discharge technique to produce carbon fibres on 2. carbon anodes at the 14th Biennial Conference of Carbon at Penn State University. It was not yet over. Again in 1981 a group of Soviet scientists suggested that "carbon multi-layer tubular crystals" were produced by rolling 3. graphite sheets or graphene layers into cylinders. In 1987, Howard G. Tennent of Hyperion Catalysis produced a tube of 70 nm. A large and improved amount of work was continuously carried out in labs in this field. Lastly in the 4. year 1991, a Japanese researcher Sumio Iijima carried out the hollow, nanometer sized tube of graphitic carbon at Nippon Electric Company (NEC) by arc discharge method.




Fig.5. Nanotube

III. **CLASSIFICATION**

The graphite sheet can be rolled in more than one way and hence forms various types of CNTs. Thus they can be classified as: single-walled nanotube (SWNT) and multiwalled nanotube (MWNT).

SINGLE-WALLED NANOTUBE:

Single-walled nanotube (SWNT) is made from a single 4. thick layer of graphite rolled into a seamless cylindrical tube like structure. Its diameter is close to longer length.

7. For the synthesis of SWNT, catalyst is needed and its 8. purity is poor. During functionalization, a chance of defect is more and it can be easily turned and twisted. Its characterisation and evaluation is easy. It has a band gap of 0-2 eV.

MULTI-WALLED NANOTUBE:

Multiple layers of graphene are rolled onto each other. The interlayer distance in MWNT is approximately close to 3.4 Å. The two models which can clearly describe the MWNT are Russian Doll Model and Parchment Model.

The multi-walled nanotube can be produced without any catalyst. It has a very complicated structure and cannot be easily twisted. Its purity is high and defects chance is less. But once the chance of defect is occurred it is tough to avoid.

IV. **IMPORTANCE OF CARBON NANOTUBES**

- published 1. Because of less power consumption, increased performance, high aspect ratio, high tensile strength, low mass density, high heat conductivity, large surface area, and a versatile electronic behavior, including high electron conductivity, carbon nanotubes are rapid in growth.
 - The helicity of carbon nanotubes along with the diameter introduces significant changes in the electronic density of states, and hence provides a unique electronic character.
 - The other factor of importance is when individual layers are closed on to themselves, certain properties of graphite disappear, making the structure remarkably different from graphite.
 - The combination of size, structure and topology endows nanotubes with important mechanical properties (e.g., high stability, strength and stiffness, combined with low density and elastic deformability) and with special surface properties (selectivity, surface chemistry).

V. **PROPERTIES OF CNTs**

Carbon nanotubes have very interesting and unique properties such as high thermal conductivity, high electrical conductivity, high mechanical strength, has ultra light weight, high aspect ratio, high surface area, it has both metallic and semi-metallic behaviour, is harder than diamond (152 GPa).

VI. APPLICATIONS

CNTs have huge applications in various different fields. Recent applications of CNTs are-

- 1. Hydrogen storage
- 2. As a catalyst
- As a diagnostic tool 3.
 - As a preservative
- 5. In biomedical applications
 - Genetic engineering
 - Chemical sensors
 - In pharmacy as a carrier for drug delivery
- Artificial implants 9.
- 10. Paper batteries

Application in Medical field And Communication

Today technology is increasing day by day and moving ahead without any stoppage. The new tools are introduced in the market which help in creating excellent devices and are much more advanced than earlier one.

These devices in one or the other way serves as a helping hand in technology which is becoming advanced each day. Carbon nanotubes is a unique creativity in the field of micro technology. It also has its application in communication area. They are commonly used in optical and electronic communication. Due to high tensile strength nanotubes are possibly used in flywheels, space

6.



elevators and in bridges. Can be used in fire resistive 4. products because it resists high temperature quality like 5. for examples bucky paper. Today techniques used in LCDs and touch screens are replaced b nanotube electrically transparent films. This is now used in displays 6. for computers, cell phones and other electronic devices. Since they are electrically transparent they are used to 7. create photocurrent in solar cells. These are also treated as 8. superconductors and efficient capacitors for storing energy. Also worn as antennas for various EM devices.

in medical field. It has vast applications in pharmacy. Nanotubes have now become an advantage in drug delivery and cancer therapy. Some of the main applications of CNTs are in gene delivery to cells or organs, in tissue regeneration and biosensor diagnostic and analysis. CNTs also finds the solution and act as a resistance of infectious agents such as various antiviral and antibacterial problems in the body. Many other functionalized SWNTs or MWNTs have been used successfully as a delivery systems for treating neurode generative diseases or brain tumors (neuroscience). Also as an antioxidant.

VII. **ADVANTAGES**

Following are the advantages of nanotubes:

- 1. Extremely small and lightweight.
- 2. Are resistant to temperature changes.
- 3. Less power consumption.
- 4. Resources required to produce it is in plenty and many can be made in small amount of material.
- Long life.
- Enable multi-tasking. 6.
- 7. Highly energy efficient.

VIII. LIMITATIONS

- 1. Have low shear strength. Can be easily torn.
- 2. The techniques and setups used in the production of carbon nanotubes are very expensive and very less efficient. These are:
- (i). Arc discharge
- (ii). Chemical Vapour Deposition (CVD)
- (iii). Electrolysis
- (iv). Laser Ablation
- 3. When inhaled, causes serious hazardous to human health.

IX. CHALLENGES

Even today there are some challenges which are being [10]. Sinnott, S.B.; Andrews, R. Carbon Nanotubes: Synthesis, properties faced by carbon nanotube. Such as:

- 1. Lack of solubility in most solvents.
- 2. The production of structurally and chemically reproducible batches of CNTs with identical characteristics.
- Difficulty in maintaining high quality and minimal 3. impurities.

- Have low shear strength.
- The techniques and setups used in production of carbon nanotubes are very expensive and very less efficient.
- When inhaled they may cause serious health hazard in human body.
- Toxicity
- Crystallographic defects.

X. CONCLUSION

Carbon nanotubes are also highly prevalent and researched The history of nanotube has only just begun. The properties and characteristics of carbon nanotubes are still being researched heavily by researchers. Single walled and multi walled nanotubes have proven themselves effective and safer in pharmacy or drug delivery field. Carbon nanotubes have been the focus of a lot of research work for nearly two decades now. Considering this investment of time and money, relatively few nanotube applications have reached the market yet. This may remind some of the disappointments associated with fullerene research, originally believed to be so promising, but which has resulted in no significant application after twenty years. However, nanotubes exhibit an extraordinary diversity of morphologies, textures, structures and nanotextures, far beyond that provided by fullerenes. Indeed, the properties of nanotubes are yet to be fully identified.

REFERENCES

- [1]. Kalpana Varshney, carbon nanotubes: a review on synthesis, properties and applications, international journal of engineering research and general science, volume 2, issue 4, june-july ,2014 ISSN 2091-2730.
- [2]. Shuyun Zhu and Guobao Xu. Single-walled carbon nanohorns and their applications. Nanoscale, 2, 2538-2549.2010.
- [3]. Harris P J F, Tsang S C, Claridge J B and Green M L H High resolution electron microscopy studied of a microporous carbon produced by arc evaporation J. Chem.Soc. Faraday. Trans.90, 2799-802, 1994, International Journal of Engineering Research and General Science Volume 2, Issue 4, June-July, 2014 ISSN 2091-2730 675.
- Teri Wang Odom, Jin-Lin Huang, Philip Kim & Charles M. Lieber, [4]. Atomic structure and electronic properties of single walled carbon nanotubes, Nature 391, 62-64, 1 January 1998.
- [5]. E.N.Ganesh. Single Walled and Multi Walled Carbon Nanotube Structure, Synthesis and Applications. International Journal of Innovative Technology and Exploring Engineering (IJITEE) ISSN: 2278 3075, Volume-2, Issue-4, March 2013.
- N .Valentin, Popov, Mat Sci and Engg R 43, 61, 2004. [6].
- [7]. H. W. Kroto, J. R. Heath, S. C. O'Brien, R. F. Curl & R. E. Smalley, C60: Buckminsterfullerene, Nature 318, 162 - 163 14th November 1985.
- [8]. S. Iijima, Nature (London) 354 56, 1991.
- Rajashree Hirlekar, Manohar Yamagar, Harshal Garse, Mohit Vij, [9]. Vilas Rao Kadam. Carbon Nanotubes and Its Applications: A Review. Asian Journal of Pharmaceutical and Clinical Research. Vol.2 Issue 4, October- December 2009.
- and applications. Critical Reviews in Solid State Mat. Sci. 26, 145-249, 2001.
- [11]. Siddiqui, Mohd Maroof. "Vision of 5G Communication." High Performance Architecture and Grid Computing. Springer Berlin Heidelberg, 2011. 252-256.
- [12]. Mantri, Archana, et al., eds. High Performance Architecture and Grid Computing: International Conference, HPAGC 2011, Chandigarh, India, July 19-20, 2011. Proceedings. Vol. 169. Springer, 2011.



- [13]. Siddiqui M. M, Srivastava G, Saeed S. H. Diagnosis of Nocturnal Frontal Lobe Epilepsy (NFLE) Sleep Disorder Using Short Time Frequency Analysis of PSD Approach Applied on EEG Signal. Biomed Pharmacol J 2016;9(1)
- [14]. Siddiqui, Mohd Maroof, et al. "Detection of rapid eye movement behaviour disorder using short time frequency analysis of PSD approach applied on EEG signal (ROC-LOC)."Biomedical Research 26.3 (2015): 587-593.
- [15]. Siddiqui, Mohd Maroof, et al. "EEG Signals Play Major Role to diagnose Sleep Disorder." International Journal of Electronics and Computer Science Engineering (IJECSE) 2.2 (2013): 503-505.
- [16]. Siddiqui, Mohd Maroof, et al. "Detection of Periodic Limb Movement with the Help of Short Time Frequency Analysis of PSD Applied on EEG Signals." Extraction 4.11 (2015).
- [17]. Pandey, Varsha, et al. "SLEEP DISORDERS AND EEG RECORDING." International Journal of Electronics and Computer Science Engineering (IJECSE) 4.3 (2015): 206-210.
- [18]. Akhtar, Mahnaz, Khadim Abbas, and Mohd Maroof Siddiqui. "NOCTURNAL FRONTAL LOBE EPILEPSY (NFLE): MEDICAL SLEEP DISORDER." International Conference on Emerging Trends in Technology, Science and Upcoming Research in Computer Science, DAVIM, Faridabad, 25th April, (2015):1168-1172
- [19]. Anas, Ali, and Mohd Maroof Siddiqui. "Advent of Biometric Sensors in Field of Access Control." International Journal of Electronics and Computer Science Engineering (IJECSE) 4.3 (2015): 326-329
- [20]. Misra, Anand Mohan, et al. "APPLICATION OF "MECHATRONICS" ALPHA I (FIRE FIGHTING ROBOT)." INTERNATIONAL JOURNAL OF ENGINEERING SCIENCE & ADVANCED TECHNOLOGY (IJESAT)2.4(2012): 831 – 835
- [21]. Siddiqui, Mohd Atif, and Mohd Maroof Siddiqui. "Mathematical modelling and analysis of an Actuator for aerospace vehicle." International Journal for Science and Research in Technology (IJSART)1.7(2015):31-34
- [22]. Hasan, Yassir M., et al. "An Overview of Sleep and Stages of Sleep." Sleep 4.12 (2015).
- [23]. Mohd Maroof Siddiqui "Electronics Signal Help In The Treatment of Paralysis" International Journal of Electronics Signal & System(IJESS)1.2(2012)63-67
- [24]. Mdbelal Bin Heyat, Mohd Maroof Siddiqui, "Recording of EEG, ECG, EMG Signal" International Journal of Advanced Research in Computer Science and Software Engineering, Volume 5, Issue 10, October-2015, 813-815.
- [25]. Rahman, Touseef et al. "An Overview of Narcolepsy". International Advanced Research Journal in Science, Engineering and Technology(IARJSET) 3.3 (2016)
- [26]. Farooq, Omer, et al. "An Overview of NFLE." International Journal Of Innovative Research In Electrical, Electronics, Instrumentation And Control Engineering (IJIREEICE) 4.3 (2016)
- [27]. Adnan, Syed Mohd, et al. "Introduction to Fractal Antenna." International Journal Of Innovative Research In Electrical, Electronics, Instrumentation And Control Engineering (IJIREEICE) 4.2 (2016)
- [28]. Adnan, Syed Mohd, et al. "Miniaturization of Antennas using Fractal Geometry" International Journal of Advanced Research in Electrical, Electronics and Instrumentation Engineering (IJAREEIE) 5.2(2016)
- [29]. Siddiqui M. M, Srivastava G, Saeed S. H. Detection of Sleep Disorder Breathing (SDB) Using Short Time Frequency Analysis of PSD Approach Applied on EEG Signal. Biomed Pharmacol J 2016;9(1)